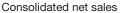
# **Outline of the Nippon Paper Group**

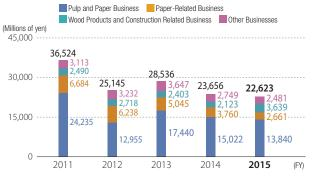
Company Profile (As of March 31, 2016)			
Trade Name	Nippon Paper Industries Co., Ltd.		
Incorporation	August 1, 1949		
Capital	¥104.873 billion		
Address	4-6 Kandasurugadai, Chiyoda-ku, Tokyo, Japan		
Telephone	+81-3-6665-1111		
Listing	Tokyo Stock Exchange (Securities code 3863)		

# Major Financial Indicators Trends

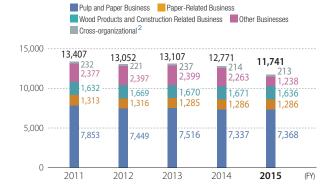




# Consolidated operating income



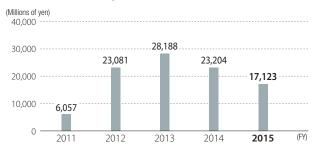
#### Employees (consolidated)<sup>1</sup>



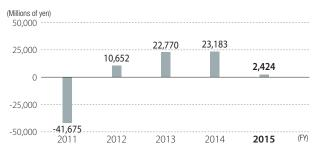
1 Fiscal year-end data

Sha	Shares issued 116,254,892			
	areholders category	Financial institutions 42.45%, foreign investors 23.82%, individuals and others 20.37%, other Japanese corporations 11.13%, securities companies 1.94%, treasury stock 0.27%		
Sha equ		¥402,814 million		
Tota	al liabilities	¥966,233 million		

#### Consolidated ordinary income

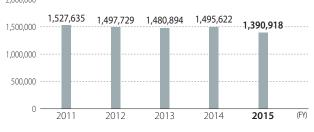


#### Consolidated net income or loss

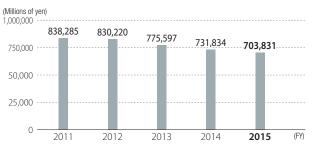


#### Total assets (consolidated)<sup>1</sup>

(Millions of yen) 2,000,000 -----



#### Interest-bearing debt (consolidated)<sup>1</sup>



<sup>2</sup> Employees responsible for multiple divisions

## Consolidated Subsidiaries (as of March 31, 2016)

## Pulp and Paper Business

Nippon Paper Crecia Co., Ltd., Nippon Paper Papylia Co., Ltd., Paper Australia Pty Ltd. (and its 7 subsidiaries), NP Trading Co., Ltd., Kokuei Paper Co., Ltd., SUN OAK CO., LTD., Kitakami Paper Co., Ltd., Daishowa North America Corporation, Nippon Paper Industries USA Co., Ltd., Dyna Wave Holding Asia, Jujo Thermal Oy, and Siam Nippon Industrial Paper Co., Ltd.

# Paper-Related Business

Sakurai Co., Ltd., Nippon Seitai Corporation, and FLOWRIC CO. LTD.

#### Wood Products and Construction Related Business

Nippon Paper Lumber Co., Ltd., NIPPON PAPER UNITEC CO., LTD., Kokusaku Kiko Co., Ltd., Nippon Paper Ishinomaki Technology Co., Ltd., Kunimoku House Co., Ltd., N&E Co., Ltd., Daishowa Uniboard Co., Ltd., Nanei Co., Ltd., Nichimoku Fancy Materials Co., Ltd., and Nippon Paper Resources Australia Pty Ltd.

#### Other Businesses

NANKO UNYU CO., LTD., Kyokushin Transport Co., Ltd., NIPPON PAPER LOGISTICS CO., LTD., Hotoku Co., Ltd., Nippon Paper Development Co., Ltd., and GAC CO., LTD.

## Major Environmental Performance Data<sup>1</sup>

#### The Status of Debt Ratings (As of March 30, 2016)

Ratings agency	Rating
Rating and Investment Information, Inc. (R&I)	Long-term bonds: A-
Japan Credit Rating Agency, Ltd. (JCR)	Long-term bonds: A

# Major Socially Responsible Investment (SRI) Indices Incorporating the Nippon Paper Group



Selected once again for inclusion in Ethibel Investment Register in May 2014

A universe of companies selected by Forum Ethibel, a Belgian organization that promotes socially responsible investment, for their outstanding performance in terms of social responsibility. In making its selections, Forum Ethibel assesses companies on criteria including human rights, human resources, environment, business behavior, corporate governance, and community impact.

# Again Included in the Euronext Vigeo World 120 Index in June 2016

The Euronext Vigeo World 120 is an equity index managed by NYSE Euronext, which operates securities exchanges in Europe and the U.S., and by Vigeo Eiris, an enterprise that assesses companies. The Euronext Vigeo World 120 is comprised of the 120 companies judged to be the most advanced in environmental, social, and governance matters in Europe, North America, and the Asia-Pacific region.

		Unit	FY2011	FY2012	FY2013	FY2014	FY2015
	Fossil energy input	Million GJ	88	91	97	95	94
Energy	Non-fossil energy input <sup>2</sup>	Million GJ	69	66	77	80	81
	CO <sub>2</sub> emissions from fossil energy	Million tonnes of CO2	6.55	6.63	7.29	7.15	7.15
Water consumption		Million tonnes	870	953	883	939	942
Wastewater	Amount discharged	Million tonnes	843	905	907	918	920
	COD/BOD	Thousand tonnes	46.9	54.0	56.0	63.7	62.9
	SS	Thousand tonnes	16.8	21.3	22.0	23.6	26
	SOx	Thousand tonnes	3.37	3.50	3.34	4.32	5.08
Gas emissions	NOx	Thousand tonnes	7.05	7.95	9.03	8.78	9.61
	Soot and dust	Thousand tonnes	1.25	1.04	1.52	1.54	1.47
Waste	Amount generated	Thousand tonnes	688	737	819	850	839
VVASIE	Final waste disposal	Thousand tonnes	44	49	71.9	54.2	52.4

1 Changes in the Data Collection Scope: Australian Paper was added to the data collection scope in fiscal 2013. Jujo Thermal Oy and South East Fibre Exports Pty. Ltd. were added in fiscal 2014. Siam Nippon Industrial Paper Co., Ltd. was added in fiscal 2015. SHIKOKU COCA-COLA BOTTLING CO., LTD. was excluded from the data collection scope in fiscal 2014, and South East Fibre Exports Co., Ltd., in fiscal 2015, following divestments in both cases. The Shoalhaven Mill of Australian Paper was excluded from the data collection scope in fiscal 2015, following its closure.

2 Energy from biomass and waste

#### External Awards for Environmental Conservation Activities (FY2015)

Recipient	Award	Award Organization
NP Trading Co., Ltd.	Chiyoda ward Anti-Global-Warming Action Plan System Environmental Consciousness Award	Chiyoda ward, Tokyo
Nippon Paper Industries Co., Ltd	2015 Biodiversity Action Award For conducting the School of Friendship for Forests and Paper, and for pursuit of business operations and protection of Blackiston's fish owl habitat through collaborative activities*	Japan Committee for the United Nations Decade on Biodiversity

l jointly v ety of Jap

Performance Data (Data Packet) http://www.nipponpapergroup.com/english/csr/